



MENA Food Delivery Companies

08 June 2023

www.teaser.co

Table of Contents

Performance of MENA Food Delivery Companies

- **1.** Industry Historical Performance
- 2. Performance per Country
- 3. Top Market Players in MENA by Net Profit

Performance of MENA Food Delivery Companies

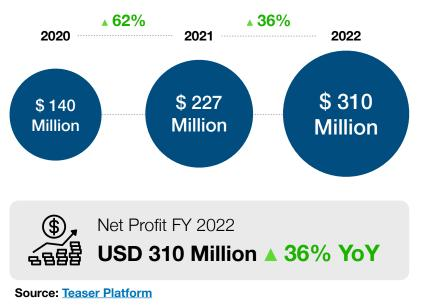
This report, issued by the Research Department of Teaser Platform, analyzes the financial performance of 58 food delivery companies in the Middle East and North African region for the past 3 years.

1. Industry Historical Performance

In 2020, an aggregated lump-sum of **USD 140 Million** in net profit has been reported by 14 food delivery companies, while 27 companies generated aggregated losses of **USD -109 Million**.

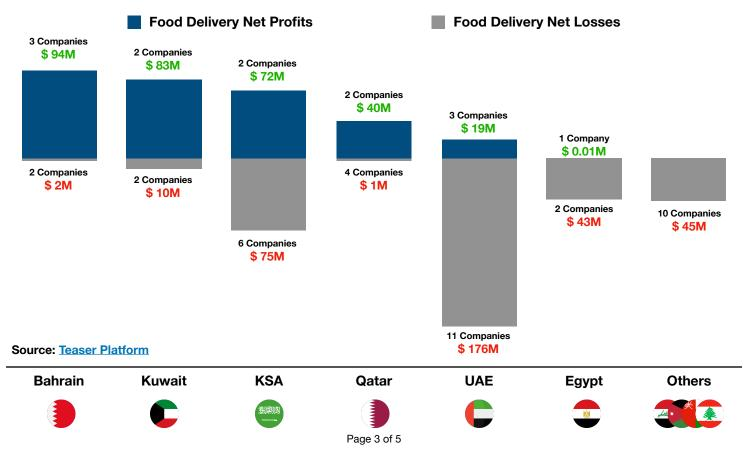
In 2021, the reported net profits increased by 62% recording **USD 227 Million** by 15 food delivery companies, while 34 companies generated aggregated losses of **USD -401** Million.

In 2022, the reported net profits grew by 36% recording **USD 310 Million** by 13 food delivery companies, while 37 companies generated aggregated losses of **USD -355 Million**.



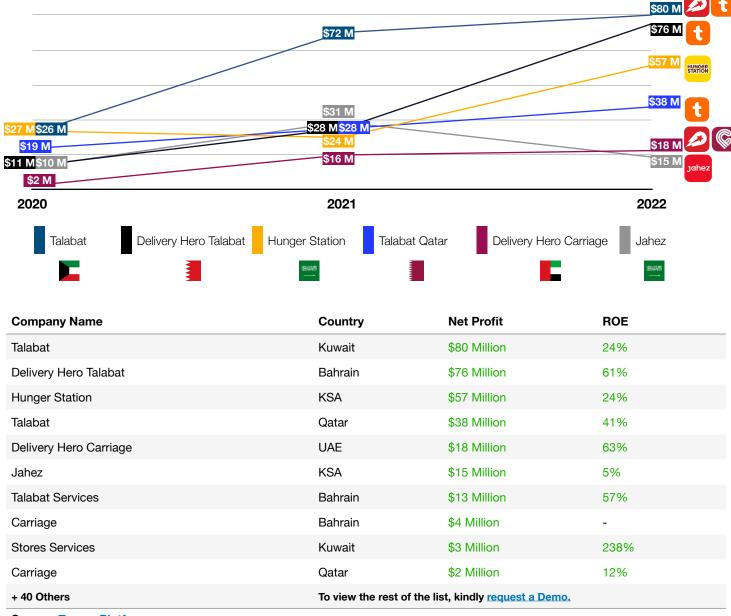
2. Performance per Country

In 2022, The Kingdom of Bahrain had three profitable companies generating **USD 94 Million** in net profit. Kuwait, Saudi Arabia and Qatar had two profitable companies each, reporting total net profits of **USD 83 Million**, **USD 72 Million**, and **USD 40 Million**, respectively. United Arab Emirates had three profitable companies recording **USD 19 Million** in net profit. Lastly, Egypt had one profitable company generating **USD 10 Thousand** in net profit.



3. Top Market Players in MENA by Net Profit

Talabat group led the food delivery segment in Kuwait, Bahrain and Qatar collectively reporting **USD 194 Million** in net profit. Hunger Station and Jahez, leading operators in KSA, recorded **USD 57 Million** and **USD 15 Million** in net profit, respectively. While, Carriage had a sizable share of **USD 24 Million** in net profit generated across the UAE, Bahrain, and Qatar.



Source: Teaser Platform


Q Search					Khaled Ahmed			
Profile Holdings (10) M&A (5) Stock Documents (4) Location Map Similar Co		nancial Reports (2	Financial Informat	ion <u>Visualizations</u>	Dividends (8) New	rs (581) Disclosures	(17)	
Single Factor		QAR 120B QAR 100B	QAR 110.7B					
Multiple Factor Assets vs Liabilities vs. Equity	K	QAR 80B		QAR 86.3B	QAR 77.18			
Data ANNUAL V	يانية. المراجع	QAR 60B QAR 40B				QAR 44.48	QAR 48.6B	
From To 2017 ✓ 2021 ✓	<u>Ma</u>	QAR 20B	QAR 25.5B QAR 14B	QAR 28.2B QAR 11.5B	QAR 23.1B QAR 11.5B	QAR 14.4B QAR 6.8B	QAR 16.2B QAR 7.6B	
Filter	h.	QAR 0	2021	2020	2019 Total Assets	2018 Total Liabilities	2017 Total Equit	

TEASER PLATFORM



About Teaser Platform

Teaser Platform is a state-of-the-art web-based market intelligence platform that aims to empower MENA investment professionals with the necessary insights, information, and data needed to conduct informed investment decisions.



For more information visit our website **teaser.co** or request a Demo.

Request Demo



Contact Info: Teaser Platform - Research Unit Telephone: +965 22461581 Website: www.teaser.co Email: info@teaser.co